Project Team 3 - Buses

Justin Delano, Adam Poole, Thandiwe Tembo

Problem

 Parking is limited in and around Chester Square, so many residents need a reliable bus for their transportation needs.

 Currently, the buses are not reliable. They are often delayed and impacted heavily by traffic along their routes.

Runtime of a bus varies heavily based on time of day.

Project Goal

- 1. Show the benefits of adding a Bus-Only lane to the Route 1 Outbound bus route, in regards to travel time.
- 2. Compare different traffic scenarios in order to greater emphasize this benefit.
- 3. Display the impact of a Bus-Only lane across the whole route, as well as between individual stops.
- 4. Give geographical context for the route as well.

Collection Process & Data Analysis

 We employed the MBTA's "Segment Level Delay Analysis" dataset for our visualizations, and focused the Route 1 Outbound route runtimes.


Normal Traffic: Median Runtime by Hour Low Traffic: Average of Normal Traffic and Added Bus-Only Lane Bus Only Lane: Minimum Median Runtime over all Hours

Travel Times Summed by Hour

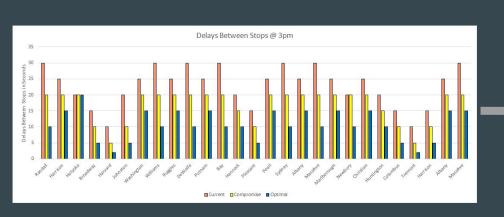
Travel Times Filtered by Stop

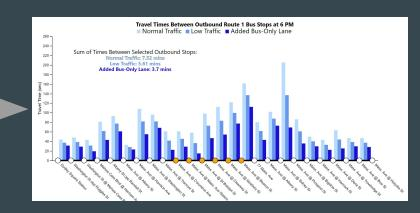
Design Process

• Sketches mainly focused on most effective presentation over style



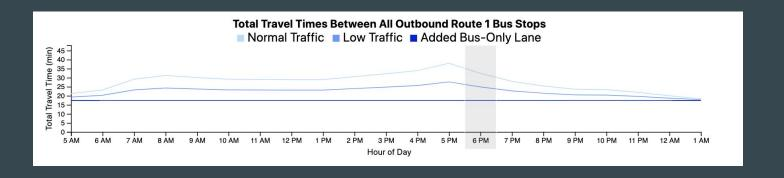
• Feedback from basic interaction design had us change color scheme and focus on how we could make our visualization more effective and less confusing



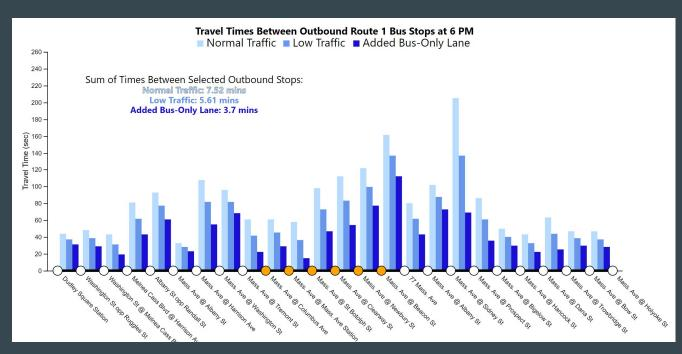


Line Chart

- → Shows the overall travel time from one end of the Outbound Route 1 route to the other
- → Normal Time Current median runtime
- → Low Traffic Runtime given low traffic conditions
- → Added Bus-Only Lane Runtime with an added bus-only lane



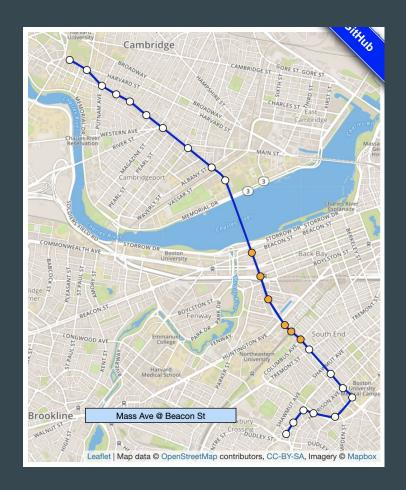
Bar Chart



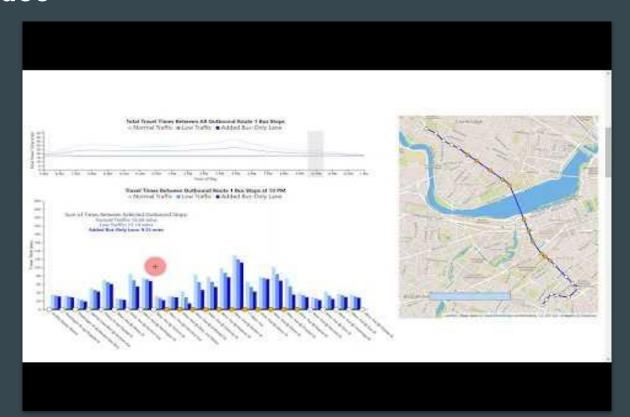
- → Runtime between stops on Route 1
- → Displays times for each possible traffic scenario
- → Displays summed
 times between
 selected stops for
 each given scenario

Map

- → Visual display of Route 1 buses outbound route
- → Displays stop names of all stops on the outbound route
- → Can select stops on the map to see travel times between stops on the bar chart



Demo Video



Conclusion

- In its current state, the Route 1 bus is unreliable.
- Even in low traffic scenarios, the bus is unreliable
- An added Bus-Only lane could drastically improve the reliability and efficiency of the bus.

Future Directions

- Incorporate the Inbound Route 1 bus route as well.
- Incorporate other bus routes around the Chester Square area.